

THE ITEMS ON THIS DRAWING, INCLUDING DIMENSIONS, ARE BEING PROVIDED TO SHOW THE DRAWING REQUIREMENTS FOR THE SITE PLAN ONLY. THEY DO NOT NECESSARILY REFLECT THE ACTUAL TOWN OF MILTON ZONING BY-LAW REQUIREMENTS FOR YOUR SPECIFIC PROPERTY. FOR SPECIFIC ZONING BY-LAW REQUIREMENTS FOR YOUR PROJECT CONTACT THE TOWN OF MILTON ZONING DEPARTMENT DIRECTLY AT (905)878-7252 EXT. 2329



SAMPLE DRAWINGS



BUILDING PERMIT APPLICATION GUIDE:

ACCESSORY APARTMENT

DRAWING NAME:

SITE PLAN

NUMBER OF COPIES REQUIRED:

| 2

DRAWING <u>MUST</u> INCLUDE/SHOW (IF APPLICABLE): STRUCTURES:

- HOUSE (INCLUDING PORCH & EXTERIOR STAIRS)
- ACCESSORY BUILDINGS (SHED/GARAGE) - DECK
- POOL

HARD LANDSCAPED SURFACES:

- DRIVEWAY
- WALKWAYS/PATIOS

ENTRANCES:

- TO EXISTING HOUSE
- TO PROPOSED ACCESSORY APARTMENT
- SECONDARY/OTHER ENTRANCES

SETBACKS:

- HOUSE (INCLUDING PORCH & EXTERIOR STAIRS)
 ACCESSORY BUILDINGS (SHED/GARAGE)
- DECK
- POOI
- DRIVEWAY
- WALKWAYS/PATIOS

DIMENSIONS:

- PROPERTY LINES
- DRIVEWAY
- INTERIOR OF GARAGE

PARKING:

-3 PARKING SPACES ARE REQUIRED (2 FOR EXISTING HOUSE + 1 FOR NEW ACCESSORY APARTMENT)

NOTE:

- MINIMUM SIZE OF PARKING SPACE ON A DRIVEWAY IS 2.75 M x 5.50 M

- MINIMUM INTERNAL SIZE OF A GARGE USED AS A PARKING SPACE(S) IS 2.90 M x 6.00 M FOR A SINGLE GARAGE AND 5.50 M x 6.00 M FOR A DOUBLE GARAGE

GENERAL/OTHER NOTES:

- LEGEND OF LINE TYPES, SYMBLOLS, AND HATCHING USED

DESIGNER: JOE SMITH

PROJECT 123 MAIN STREET ADDRESS: MILTON, ONTARIO

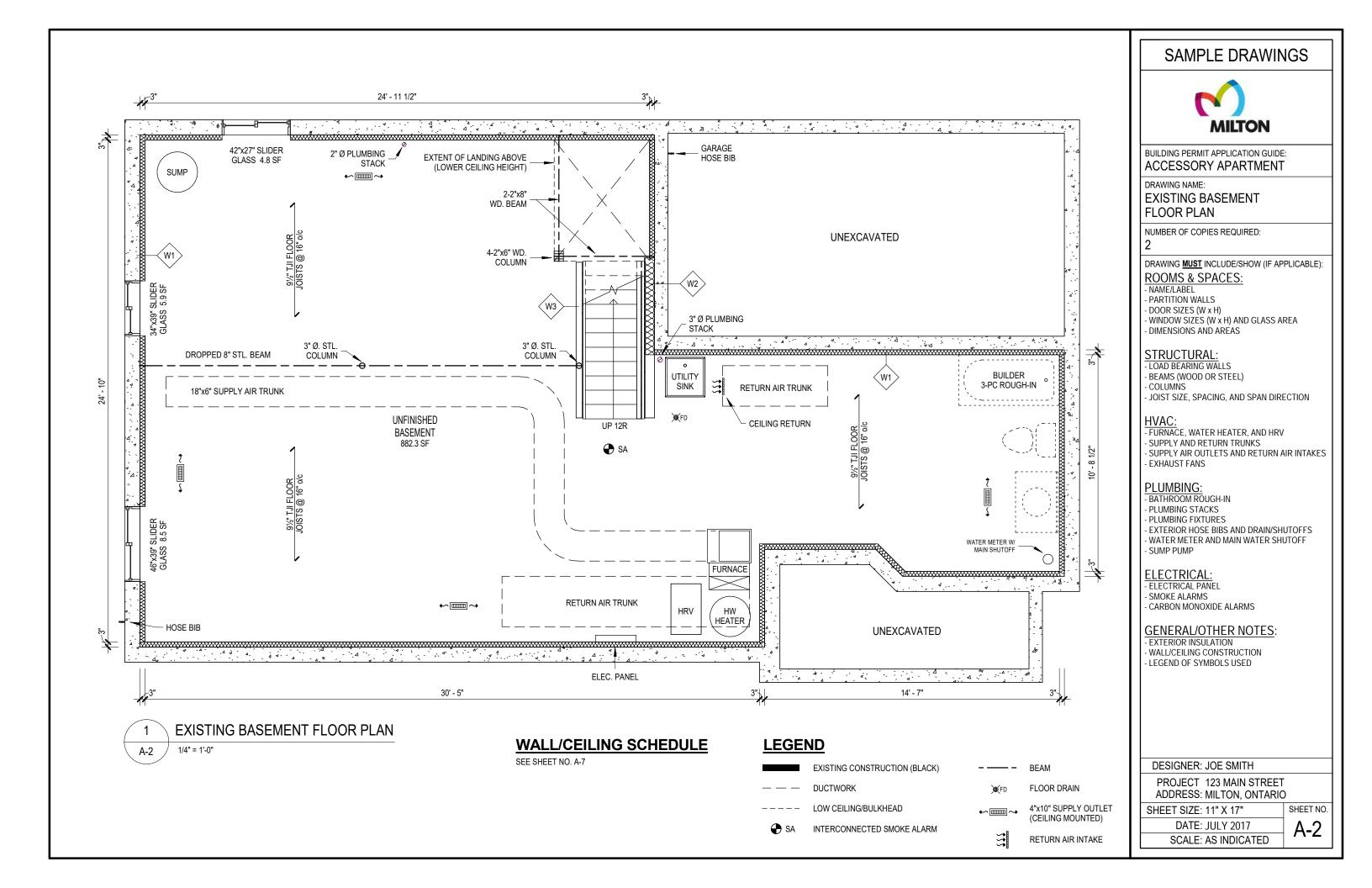
SHEET SIZE: 11" X 17"

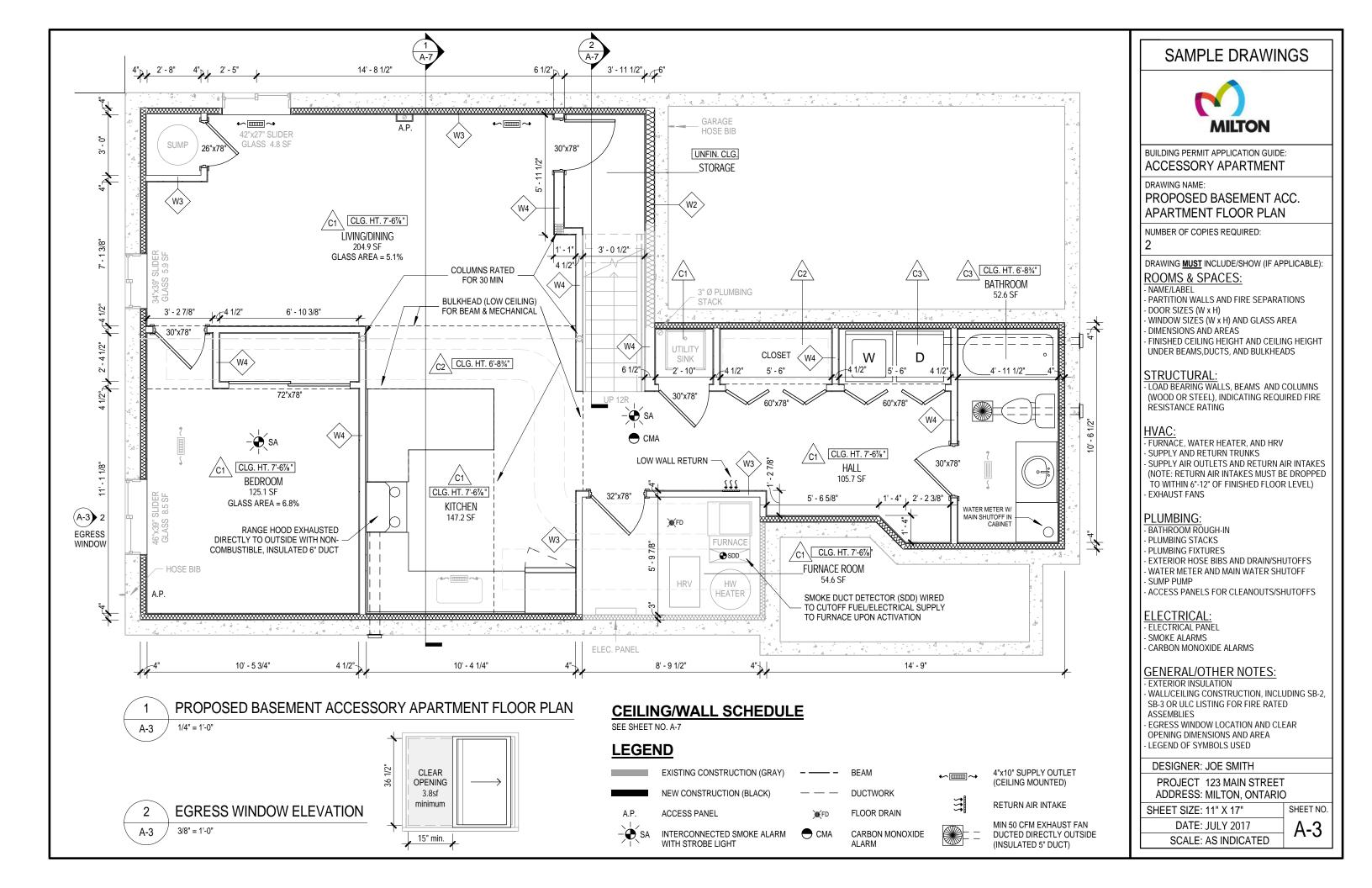
DATE: JULY 2017

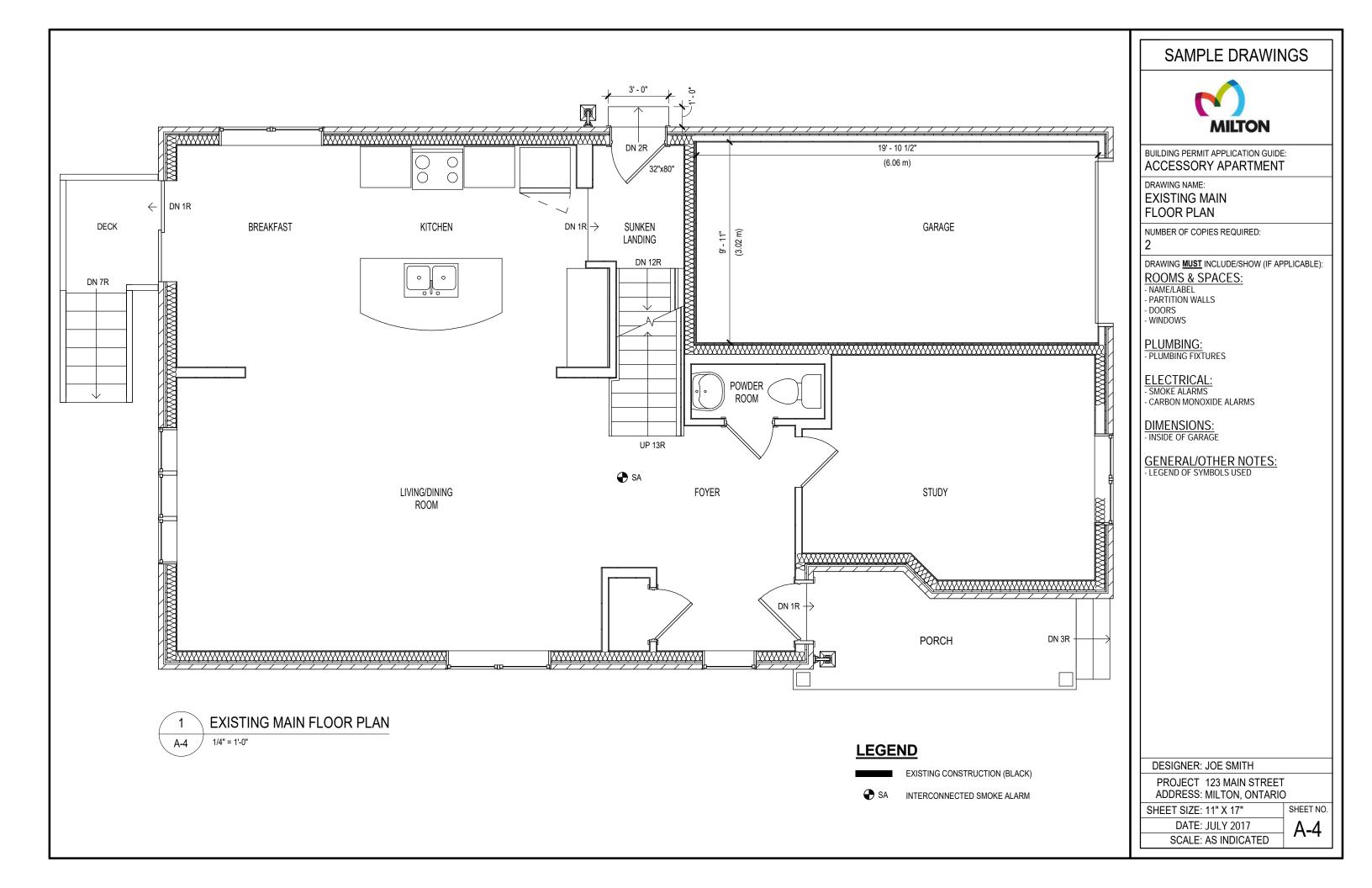
SCALE: AS INDICATED

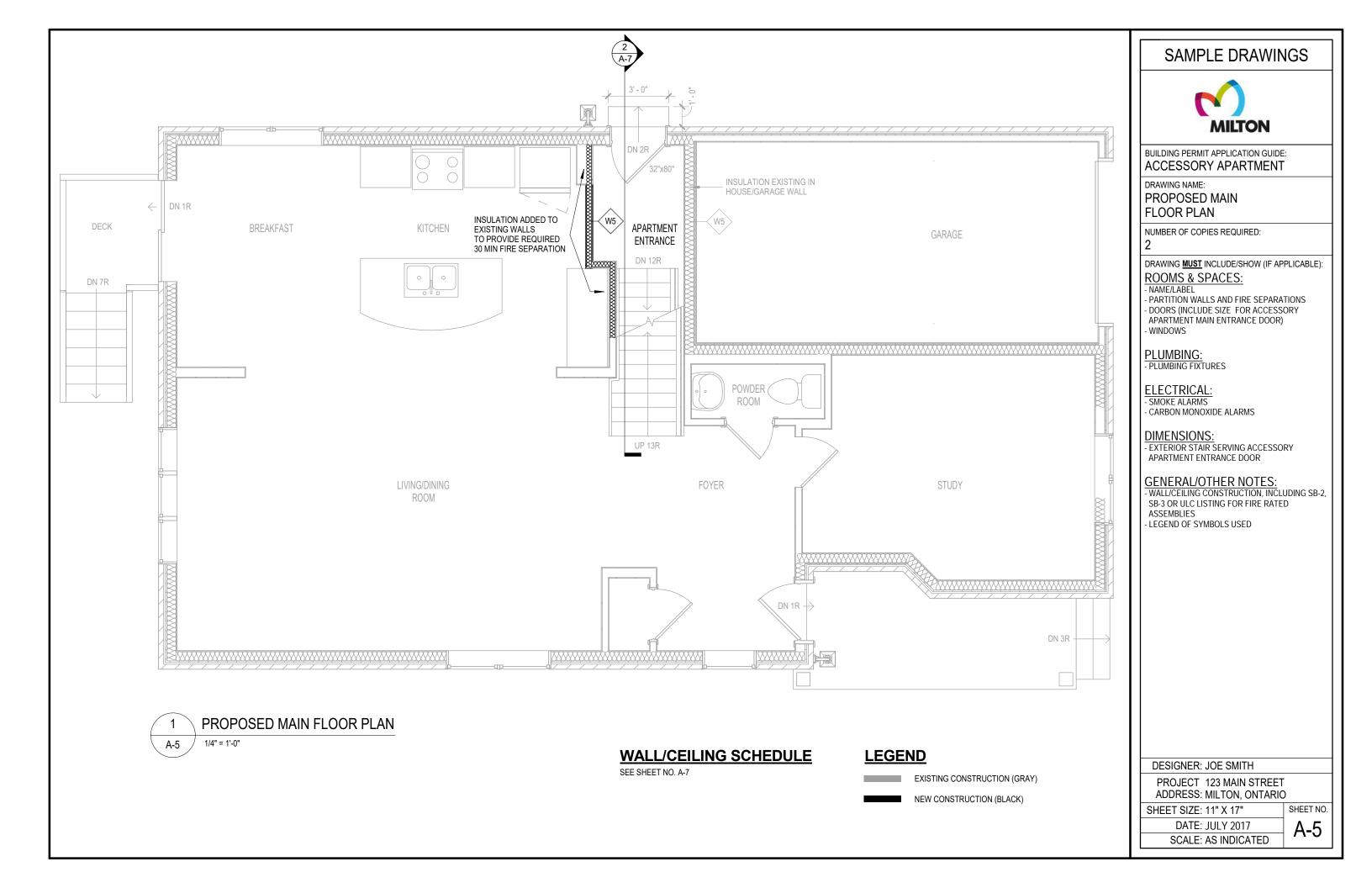
A-1

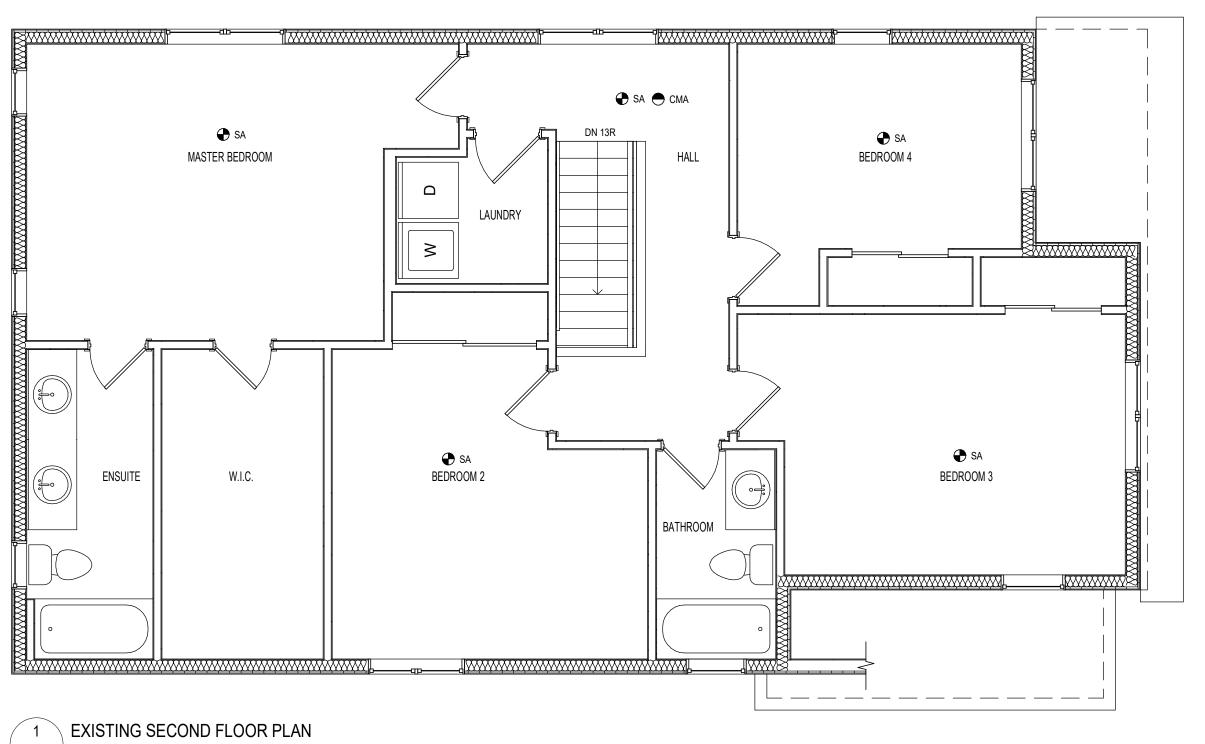
SHEET NO.











1/4" = 1'-0" A-6

LEGEND

EXISTING CONSTRUCTION (BLACK)

INTERCONNECTED SMOKE ALARM

CMA CARBON MONOXIDE ALARM

LINE OF SUPPORTING STRUCTURE BELOW

SAMPLE DRAWINGS



BUILDING PERMIT APPLICATION GUIDE: ACCESSORY APARTMENT

DRAWING NAME:

EXISTING SECOND FLOOR PLAN

NUMBER OF COPIES REQUIRED:

DRAWING MUST INCLUDE/SHOW (IF APPLICABLE):

ROOMS & SPACES:

- NAME/LABEL
- PARTITION WALLS
- DOORS - WINDOWS

PLUMBING:

- PLUMBING FIXTURES

ELECTRICAL:

- SMOKE ALARMS
- CARBON MONOXIDE ALARMS

GENERAL/OTHER NOTES:

- LEGEND OF SYMBOLS USED

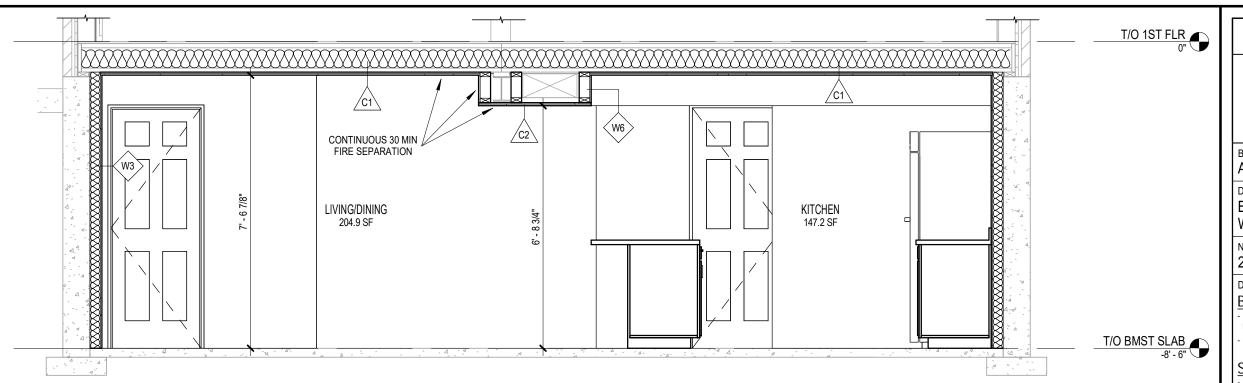
DESIGNER: JOE SMITH

PROJECT 123 MAIN STREET ADDRESS: MILTON, ONTARIO

SHEET SIZE: 11" X 17" DATE: JULY 2017

A-6 SCALE: AS INDICATED

SHEET NO.



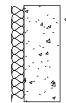


SECTION - BASEMENT CEILING

A-7

3/8" = 1'-0"

WALL/CEILING SCHEDULE



EXT. INSULATED WALL

9" CONC. FDN WALL - R12 FOUNDATION BLANKET BATT INSULATION C/W 6 MIL POLY VAPOUR BARRIER

INT. 2 SIDED PARTITION WALL

- ½" REGULAR GYPSUM

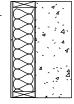
- 2"x4" OR 2"x6" @16" o/c

POLY UNDER BOTTOM

- 1/2" REGULAR GYPSUM

WOOD STUDS WITH 6 MIL

- SOUND INSULATION (OPTIONAL)



EXT. STUD INSULATED WALL

- EXISTING 9" FDN WALL - 2"x4" OR 2"x6"@16" o/c WOOD STUDS WITH 6 MIL POLY UNDER **BOTTOM PLATE**
- R12 BATT INSULATION
- 6 MIL POLY VAPOUR BARRIER
- 1/2" REGULAR GYPSUM



INT. PARTITION WALL 30 MIN FIRE SEPARATION (SB-3)

- · 1/2" REGULAR GYPSUM - 2"x4" OR 2"x6" @16" o/c WOOD STUDS WITH 6 MIL POLY
- UNDER BOTTOM PLATE - SOUND INSULATION





- SOUND INSULATION

- 2 LAYERS 1/2" TYPE 'X' GYPSUM (NOTE: NO OPENINGS PERMITTED THIS MEMBRANE ONLY FIRE SEPARATION)



DROPPED CEILING C3\ BELOW FIRE SEPARATION

INT. 1 SIDED PARTITION WALL

- 2"x4" OR 2"x6" @16" o/c

POLY UNDER BOTTOM

- 1/2" REGULAR GYPSUM

BULKHEAD 1 SIDED WALL

½" TYPE 'X' GYPSUM

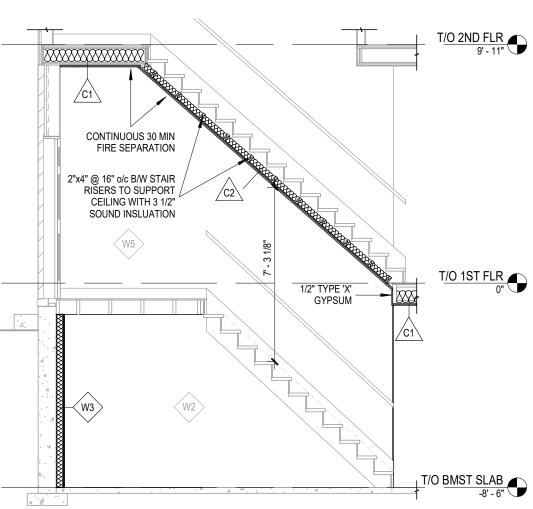
30 MIN FIRE SEPARATION (SB-2)

- 2"x4" @16" o/c WOOD STUDS

WOOD STUDS WITH 6 MIL

- SOUND INSULATION (OPTIONAL)

- FIRE SEPARATION CEILING C1 AS DESCRIBED ABOVE - 6" SPACE FOR INSULATED
- EXHAUST DUCTS
- 2"x4"@16" o/c CEILING FRAMING
- 1/2" REGULAR GYPSUM



SECTION - BASEMENT STAIR 1/4" = 1'-0" A-7

SAMPLE DRAWINGS



BUILDING PERMIT APPLICATION GUIDE: ACCESSORY APARTMENT

DRAWING NAME:

BASEMENT SECTIONS & WALL/CEILING SCHEDULE

NUMBER OF COPIES REQUIRED:

DRAWING **MUST** INCLUDE/SHOW (IF APPLICABLE): **BUILDING SECTION:**

- FINISHED CEILING HEIGHT AND CEILING HEIGHT UNDER BEAMS, DUCTS, AND BULKHEADS
- CONTINUITY OF CEILING FIRE SEPARATION

STAIR SECTION:

- FINISHED CEILING HEIGHT ABOVE STAIRS
- CONTINUITY OF CEILING FIRE SEPARATION

GENERAL/OTHER NOTES:

- WALL/CEILING CONSTRUCTION, INCLUDING SB-2. SB-3 OR ULC LISTING FOR FIRE RATED ASSEMBLIES
- LEGEND OF SYMBOLS USED

DESIGNER: JOE SMITH

PROJECT 123 MAIN STREET ADDRESS: MILTON, ONTARIO

SHEET SIZE: 11" X 17" DATE: JULY 2017

SHEET NO

SCALE: AS INDICATED



FULL HEIGHT CEILING C1 30 MIN FIRE SEPARATION (SB-3)

- WOOD I-JOISTS

PLATE

- 6" SOUND INSULATION
- RESILIENT CHANNEL @ 24" o/c - ½" TYPE 'X' GYPSUM















RIGHT ELEVATION

3/16" = 1'-0"

SAMPLE DRAWINGS



BUILDING PERMIT APPLICATION GUIDE: ACCESSORY APARTMENT

DRAWING NAME:

EXISTING RIGHT SIDE ELEVATION

NUMBER OF COPIES REQUIRED:

DRAWING MUST INCLUDE/SHOW (IF APPLICABLE): STRUCTURES:

- HOUSE

- ATTACHED STRUCTURE (DECK)

OPENINGS:
- ACCESSORY APARTMENT ENTRANCE DOOR
- SECONDARY/OTHER DOORS

- WINDOWS, INCLUDING EGRESS (LABELED)

STAIRS: - EXTERIOR STEPS

LIGHTING: - EXTERIOR LIGHTS

DIMENSIONS:

- STAIR RISER HEIGHT AND STAIR WIDTH - EGRESS WINDOW SILL HEIGHT TO GRADE

GENERAL/OTHER NOTES:
- ACCURATE LEVEL OF GRADE - LEGEND OF SYMBOLS USED

DESIGNER: JOE SMITH

PROJECT 123 MAIN STREET ADDRESS: MILTON, ONTARIO

SHEET SIZE: 11" X 17"

DATE: JULY 2017

SCALE: AS INDICATED

SHEET NO.

A-8



SAMPLE DRAWINGS



BUILDING PERMIT APPLICATION GUIDE: ACCESSORY APARTMENT

DRAWING NAME:

EXISTING REAR ELEVATION

NUMBER OF COPIES REQUIRED:

DRAWING <u>MUST</u> INCLUDE/SHOW (IF APPLICABLE):

STRUCTURES:

- HOUSE - ATTACHED STRUCTURE (DECK)

OPENINGS:

- ACCESSORY APARTMENT ENTRANCE DOOR - SECONDARY/OTHER DOORS

- WINDOWS, INCLUDING EGRESS (LABELED)

STAIRS: - EXTERIOR STEPS

LIGHTING: - EXTERIOR LIGHTS

DIMENSIONS:

- STAIR RISER HEIGHT AND STAIR WIDTH

- EGRESS WINDOW SILL HEIGHT TO GRADE

GENERAL/OTHER NOTES:

- ACCURATE LEVEL OF GRADE

- LEGEND OF SYMBOLS USED

DESIGNER: JOE SMITH

PROJECT 123 MAIN STREET ADDRESS: MILTON, ONTARIO

SHEET SIZE: 11" X 17"

SHEET NO.

DATE: JULY 2017

SCALE: AS INDICATED